

Classic programs

Menu: Administration ? Administration ? Sales ? Classic program

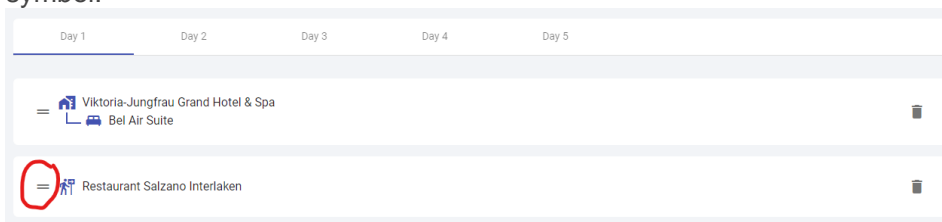
What

The classic program is a fixed program of product templates. It can be added directly to an offer/confirmation as an entire program without having to add individual product templates. The classic program can be defined over several days.

https://www.youtube.com/embed/Zts_EyimrmM?wmode=opaque

Create a classic program

1. Classic programs are created in the admin area under: Administration ? Administration ? Sales ? Classic program
2. Give the classic program a name and define the duration of the program in days.
3. Add product templates. You can also drag the product templates to other days using the drag and drop symbol.



Add a classic program to an offer/confirmation

Select the classic program from the panel on the right.

Add the classic program and select the start date.

If your classic program is longer than your trip, the overdue days will be deleted.

On which day should the Classic Program start? ⓘ

Insert the Classic Program into your document here.

Start date *

5/3/2022

Cancel


Next


For each product template in the classic program, prices can be defined/services selected when adding to a document.

Choose main services


Your Classic Program goes longer than your trip. The overdue days will be deleted.

✓ Saturday, March 5, 2022 ^

✓  Viktoria-Jungfrau Grand Hotel & Spa

 Bel Air Suite

Choose main services

✓  Restaurant Salzano Interlaken

Choose main services

✓ Sunday, March 6, 2022 v

✓ Monday, March 7, 2022 v

✓ Tuesday, March 8, 2022 v

Cancel

Save

The prices for the classic program consist of the main services of the product templates in the classic program. Additional services must be added manually at a later step.

If your classic program lasts longer than your trip, the overdue days are deleted.